momentum

MINIMUM DISCLOSURE DOCUMENT

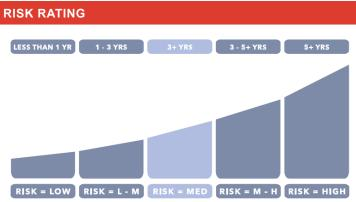


MOMENTUM RCIS QI PROPERTY HEDGE FUND

31 DECEMBER 2024

GENERAL INFORMATION	N .
Investment Manager	Momentum Alternative Investments (Pty) Ltd
Management Company	RealFin Collective Investment Schemes (RF) Proprietary Limited ("RCIS")
Inception Date	26 May 2021
CIS Establishment Date	7 December 2020
Fund Class	Class B
Fund AUM	R1 667.995 Billion
NAV Price (CPU)**	11 401.5091
Fee Class Units	14 629 596.45
Fund Category	Property Qualified Investor Hedge Fund
Structure	Registered SA CIS in Hedge Funds
Risk Profile	Medium
Benchmark	South Africa CPI
Minimum lump sum	R 1 million
Additional lump sum	R 100,000.00
Initial Fee	-
Subscriptions	Monthly
Redemptions	3 Calendar month's notice
Portfolio Currency	ZAR
Portfolio Valuation	23h00 of the last day of each month
Transaction Cut-Off Time	Close of business on the last business day of the month
Management Fee	0.65%
Underlying Fund TIC*	0.00%
Total Expense Ratio (TER)*	0.63%
Transaction Cost (TC)*	0.00%
Total Investment Charge (TIC)*	0.63%
Income Distribution	First day of March & September of each year
Value Distributed	469.03 CPU (1 September 2024) 494.06 CPU (1 March 2024)
Administrator	ERIS Property Group
Trustee	FirstRand Bank Limited (acting through its RMB Trustee Services Division)
Auditor	PricewaterhouseCoopers

- * Latest available TER, TC and TIC 31/12/2024
- ** Pricing is available on the RCIS website monthly.



Medium

- Expected volatility is higher than low risk portfolios, but less than high risk portfolios.
- The probability of losses are higher than that of the low risk portfolios, but less than the high risk portfolios.
- Expected potential long term investment returns could therefore be lower than high risk portfolios due to no equity exposure or lower equity exposure, but higher than low risk portfolios.

INVESTMENT OBJECTIVE AND STRATEGY

The Portfolio aims to generate a real return in excess of the quoted South Africa Consumer Price Index per annum measured through the cycle, by acquisition of a diversified geared property portfolio.

INVESTMENT MANDATE

The Portfolio may invest in assets in liquid form, immovable property, securities, shares, debentures, notes issued by property entities, loans (whether secured or unsecured) made to property entities, OTC options, futures, derivatives and underlying funds. The Manager may create leverage in the Portfolio by borrowing funds, using short positions, engaging in derivative transactions, repurchase transactions and/or securities lending transactions.

INVESTMENT RESTRICTIONS AND LIMITS

The Portfolio is not permitted to invest in:

- listed property securities or derivatives thereon
- · listed equity securities or derivatives thereon
- commodity securities or commodity derivatives, whether listed or unlisted;

The Portfolio is not permitted to invest more than:

- 20% of gross asset value in offshore assets (including SADC investments), subject to applicable exchange control legislation
- 45% of gross asset value in a single asset
- 80% of gross asset value in any province, and
- 3% of gross asset value in vacant land

The Manager shall use the commitment approach to calculate the Portfolio's gross exposure, with the Portfolio's total exposure (gross long exposure plus absolute short exposure) limited to 170% of the net asset value of the Portfolio

CONTACT INFORMATION MANAGEMENT COMPANY INVESTMENT MANAGER TRUSTEE FirstRand Bank Limited (RMB Trustee Services) Momentum Alternative Investments (Pty) Ltd RealFin Collective Investment Schemes (RF) (Pty) Ltd 3 Merchant Place, Ground Floor, Registration Number 2007/004246/07 Registration Number 2013/170284/07 Physical Address Cnr Fredman & Gwen Streets Physical Address Johannesburg, 2001 268 West Avenue . Centurion. 0157 347 Main Road, Kenilworth Physical Address Cape Town, 7708 +27 87 577 8730 Telephone Number +27 83 613 0919 Telephone Numbe Telephone Number +27 21 701 3777 Email Address noreilly@eris.co.za Email Address trusteeservices@rmb.co.za Email Address clientservices@realfin.co.za www.momentum.co.za Website www.realfin.co.za www.rmb.co.za 34758



MINIMUM DISCLOSURE DOCUMENT



MOMENTUM RCIS QI PROPERTY HEDGE FUND

31 DECEMBER 2024

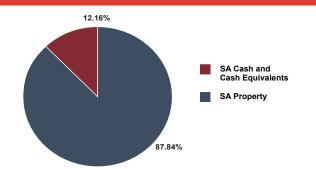
MONTHLY RETURNS NET OF FEES													
JAN	FEB	MAR	APR	MAY	JUN	JUL	AUG	SEP	ост	NOV	DEC	YTD	вм
				0.03%	0.34%	0.30%	-0.17%	0.11%	0.26%	0.28%	0.29%	1.44%	3.41%
0.21%	-0.51%	-0.22%	0.16%	0.36%	-0.69%	0.34%	0.41%	-0.01%	-1.23%	2.69%	1.00%	3.40%	7.20%
0.97%	1.21%	1.01%	0.81%	1.55%	0.14%	1.39%	1.90%	0.97%	1.69%	1.50%	1.25%	15.35%	5.13%
0.69%	-0.06%	0.97%	0.83%	1.02%	0.97%	1.29%	0.94%	1.02%	0.89%	1.46%	1.71%	12.36%	3.02%
	0.21% 0.97%	0.21% -0.51% 0.97% 1.21%	0.21% -0.51% -0.22% 0.97% 1.21% 1.01%	0.21% -0.51% -0.22% 0.16% 0.97% 1.21% 1.01% 0.81%	JAN FEB MAR APR MAY 0.21% -0.51% -0.22% 0.16% 0.36% 0.97% 1.21% 1.01% 0.81% 1.55%	JAN FEB MAR APR MAY JUN 0.21% -0.51% -0.22% 0.16% 0.36% -0.69% 0.97% 1.21% 1.01% 0.81% 1.55% 0.14%	JAN FEB MAR APR MAY JUN JUL 0.03% 0.34% 0.30% 0.21% -0.51% -0.22% 0.16% 0.36% -0.69% 0.34% 0.97% 1.21% 1.01% 0.81% 1.55% 0.14% 1.39%	JAN FEB MAR APR MAY JUN JUL AUG 0.21% -0.51% -0.22% 0.16% 0.36% -0.69% 0.34% 0.41% 0.97% 1.21% 1.01% 0.81% 1.55% 0.14% 1.39% 1.90%	JAN FEB MAR APR MAY JUN JUL AUG SEP 0.21% -0.51% -0.22% 0.16% 0.36% -0.69% 0.34% 0.41% -0.01% 0.97% 1.21% 1.01% 0.81% 1.55% 0.14% 1.39% 1.90% 0.97%	JAN FEB MAR APR MAY JUN JUL AUG SEP OCT 0.03% 0.34% 0.30% -0.17% 0.11% 0.26% 0.21% -0.51% -0.22% 0.16% 0.36% -0.69% 0.34% 0.41% -0.01% -1.23% 0.97% 1.21% 1.01% 0.81% 1.55% 0.14% 1.39% 1.90% 0.97% 1.69%	JAN FEB MAR APR MAY JUN JUL AUG SEP OCT NOV 0.21% -0.51% -0.22% 0.16% 0.36% -0.69% 0.34% 0.41% -0.01% -1.23% 2.69% 0.97% 1.21% 1.01% 0.81% 1.55% 0.14% 1.39% 1.90% 0.97% 1.69% 1.50%	JAN FEB MAR APR MAY JUN JUL AUG SEP OCT NOV DEC 0.21% -0.51% -0.22% 0.16% 0.36% -0.69% 0.34% 0.41% -0.01% -1.23% 2.69% 1.00% 0.97% 1.21% 1.01% 0.81% 1.55% 0.14% 1.39% 1.90% 0.97% 1.69% 1.50% 1.25%	JAN FEB MAR APR MAY JUN JUL AUG SEP OCT NOV DEC YTD 0.21% -0.51% -0.22% 0.16% 0.36% -0.69% 0.34% 0.41% -0.01% -1.23% 2.69% 1.00% 3.40% 0.97% 1.21% 1.01% 0.81% 1.55% 0.14% 1.39% 1.90% 0.97% 1.69% 1.50% 1.25% 15.35%

^{*} Returns prior to November 2022 are for fee class A. The first investment in physical property was made 1 November 2022 resulting in the launch of fee class B.

RETURN ANALYSIS**	FUND	BENCHMARK
1 Month Return	1.71%	0.09%
3 Month Return	4.11%	0.00%
12 Month Return	12.36%	3.02%
Since Inception (Annualised)*	8.74%	5.10%
Since Inception (Cumulative)	35.95%	20.03%
Highest Annual Return	17.46%	7.85%
Lowest Annual Return	-0.63%	2.84%

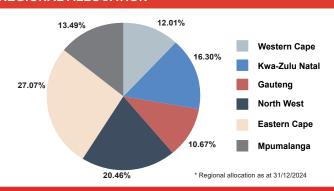
^{*} Annualised Return - The average rate earned by the investment over a year in the period measured.

STRATEGY ALLOCATION

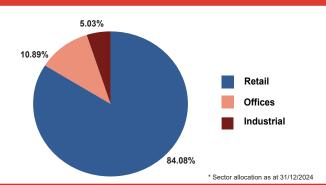


* Strategy allocation as at 31/12/2024

REGIONAL ALLOCATION



SECTOR ALLOCATION



ADDITIONAL RISK DISCLOSURES - AS AT QUARTER ENDED 31 DECEMBER 2024

As required in terms of Section 27 of Board Notice 52. Any questions pertaining to the technical nature of the disclosures may be directed to clientservices@realfin.co.za

RISK METRICS				
Leverage:	The providers of leverage are the fund's prime broker(s).			
Commitment Approach (limit 170%):	87.85%			
Max Commitment Leverage for quarter:	90.08%			
Assets encumbered as collateral:	0.00%			
Re-hypothecated assets:	Re-hypothecation of the fund's assets is prohibited.			
Changes in liquidity:	The fund's redemption period remained unchanged.			
Stress testing:	Stress testing was conducted to assess the fund's sensitivity to stressed market conditions.			
Counterparty Exposure:	FirstRand Bank Ltd 14.32%			

DEFINITIONS & METHODOLOGIES

Collateral - Collateral is the placement of an asset with a counterparty in order to secure an obligation.

Counterparty exposure - Counterparty (credit) exposure represents the potential loss the Fund would experience in the event a counterparty defaults on its obligations.

Commitment approach - Leverage is measured using the commitment approach which sums the absolute values of the underlying securities' exposures and is expressed as a percentage of the fund's net asset value.

Leverage - Leverage is a strategy used to increase the Fund's exposure beyond the capital employed.

Re-hypothecated assets - Re-hypothecation is the re-use of collateral by the prime broker.

Stress Testing - To assess the Fund's sensitivity to various market conditions, stress scenarios are created by using hypothetical extreme moves in asset values, increasing investor repurchase levels and shortage of liquidity of the underlying assets.

^{**} Actual annual figures are available to the investor on request.

momentum

MINIMUM **DISCLOSURE** DOCUMENT



MOMENTUM RCIS QI PROPERTY HEDGE FUND

31 DECEMBER 2024

IMPORTANT INFORMATION

RealFin Collective Investment Schemes (RF) Proprietary Limited ("RCIS") is registered and approved by the Financial Sector Conduct Authority (FSCA) as a manager of Collective Investment Schemes approved in terms of the Collective Investment Schemes Control Act. This document is for information purposes only and does not constitute or form part of any offer to issue or sell or any solicitation of any offer to subscribe for or purchase any particular investments. The information contained in the MDD does not constitute financial advice as contemplated in terms of the Financial Advisory and Intermediary Services Act, and should be read in conjunction with the "RCIS Fund Information Document which can be found on the RCIS website www.realfin.co.za. Opinions expressed in this document may be changed without notice at any time after publication. We therefore disclaim any liability for any loss, liability, damage (whether direct or consequential) or expense of any nature whatsoever which may be suffered as a result of or which may be attributable directly or indirectly to the use of or reliance upon the information.

- Collective Investment Schemes are generally medium-to long-term investments.

 The Momentum RCIS QI Property Hedge Fund should be considered an investment with a time horizon of
- longer than a year.
 The value of participatory interests (units) may go down as well as up.
 Past performance is not necessarily a guide to future performance.
 Where different classes of participatory interests apply to certain Portfolio's, they would be subject to different

- 11

- Past periormanice is not recession, a given the control of the con
- 16
- Minimum Disclosure Document.

 Any capital gain realised on the disposal of a participatory interest in a collective investment scheme is subject to Capital Gain Tax (CGT).

 A money market portfolio is not a bank deposit account. The price of a participatory interest is a marked-to-market value. The total return to the investor is made up of interest received and any gain or loss made on any particular instrument, in most cases the return will merely have an effect of increasing or decreasing the daily yield. In the case of abnormal losses it can have the effect of reducing the capital value of the portfolio. Excessive withdrawals from a money market portfolio may place the portfolio under liquidity pressure and in such circumstances a process of ring-fencing of withdrawal instructions and managed paracular very time may be followed:
- pressure and in such circumstances a process of ring-lending of windrawai instructions and managed pay-outs over time may be followed.

 Where foreign securities are included in a portfolio, this may impose potential constraints on liquidity and the repatriation of funds. The portfolio can be impacted by macroeconomic risks, political risks, foreign exchange risks, tax risks, settlement risks and potential limitations on the availability of the market information. Fluctuations or movements in exchange rates may cause the value of underlying offshore investments to
- go up or down. A Fund of Funds Portfolio only invests in other portfolio's of collective investment schemes which levies its
- own charges, which could result in a higher cost structure for these portfolios.

 RealFin Collective Investment Schemes (RF) Proprietary Limited has entered into a co-naming agreement with and delegated the investment management function to Momentum Alternative Investments

 Proprietary Limited (SP 24758) 20 with and delegated the investment management function to Momentum Alternative Investments Proprietary Limited (FSP 34758)
 RCIS retains full legal responsibility for Momentum RCIS QI Property Hedge Fund and performs Risk Management oversight.

 Application forms can be obtained via the RCIS website www.realfin.co.za and any additional information can be requested from RCIS at manco@realfin.co.za

 Should you have any complaints, please send an email to: complaints@realfin.co.za. Our Complaints Policy is available on our website: www.realfin.co.za.

 RCIS has a Conflict of interest policy, Protection of Personal Information Policy and Treating Clients Fairly Policy which is available on request.

- 23.

TRANSACTION CUT-OFF TIMES

In order for a monthly Investment Instruction to be processed, your Investment form must to be sent before close of business on the last business day of the month ("Cut Off Date") for your investment application to be processed on the 1st business day of the following month. Your funds need to be reflecting in our bank account before 12h00 ("Cut off") on the 1st business day of the proceeding month and proof of payment sent to clientservices@realfin.co.za. Any funds received after the Cut Off shall be retained by the Manager in a separate account and shall be invested (together with any interest which has accrued thereon) on the next available Investment Date

In order for your participatory interests in the Portfolio to be redeemed at the relevant request date ("Redemption Date"), your Redemption instruction must be submitted to RCIS 3 calendar months before close of business on the last business day of the month for processing on the 1st of the following calender month such date being the Redemption Date.

Hedge fund redemptions are processed at the end of each month. All redemptions must be submitted in writing and will be executed following receipt and acceptance of such instruction. Please note in the case of Monthly traded Hedge Fund redemptions, settlement may take up to 15 business days.

PERFORMANCE CALCULATION

CIS prices are calculated on a net asset basis, which is the total value of all the assets in the portfolio including any cis prices are calculated on a net asset basis, which is the total value of all the assets in the portion including any income accruals and less any permissible deductions (brokerage, STT, VAT, auditor's fees, bank charges, trustee and custodian fees and the annual management fee) from the portfolio divided by the number of participatory interests (units) in issue. Performance has been calculated using NAV to NAV figures with actual portfolio ongoing fees taken into account. Income is reinvested at the reinvestment date. Different classes of participatory interests apply to these portfolio's and are subject to different fees and charges. Actual Investment performance will differ based on the initial advice fee, ongoing advice fee, investment date, the date of reinvestment of distributions and dividend withholding tax. Initial advice fees have not been taken into account. Cumulative performance figures are calculated using lump sum investment amounts. Income distributions, prior to the deduction of applicable taxes, are included in the performance calculation. Performance calculations are available on request from RCIS

PERFORMANCE FEES

Performance fees shall be calculated separately for each class at each Valuation Point. Performance fees are accrued and are payable at the end of the relevant Performance Fee Measurement Period. The calculation is based on whether the respective Class has achieved a return greater than the Fee Hurdle and where applicable, above the high watermark. A detailed description of how performance fees are calculated and applied for this portfolio is available on request from RCIS.

TER

The Fund's Total Expense Ratio (TER) reflects the percentage of the average Net Asset Value (NAV) of the portfolio that was incurred as charges, levies and fees related to the management of the portfolio. A higher TER does not necessarily imply a poor return, nor does a low TER imply a good return. Calculations are based on actual data where possible and best estimates where actual data is not available.

TC

Transaction Costs are a necessary cost in administering the Financial Product and impacts Financial Product returns. It should not be considered in isolation as returns may be impacted by many factors over time including market returns, the type of Financial Product, the investment decisions of the investment manager and the TER

HEDGE FUND RISK DISCLOSURE

The risks and characteristics within represent some of the more general risks and characteristics prevalent in hedge fund portfolios. The list below should not be seen as exhaustive. As more risks and characteristics are identified that were not initially mentioned, these will, as they become more prevalent, be included herein.

Regulations could change - Legal, tax and regulatory changes could occur during the term of the investor's

Investment strategies may be inherently risky - Hedge fund strategies may include leverage, short-selling and short-term investments. In addition, hedge fund portfolios often invest in unlisted instruments, low-grade debt, foreign currency and other exotic instruments. All of these expose investors to additional risk. However, not all hedge fund managers employ any or all of these strategies and it is recommended that investors consult their advisors in order to determine which strategies are being employed by the relevant manager and which consequent risks arise.

Leverage usually means higher volatility - Hedge fund managers may use leverage. This means that the hedge fund manager borrows additional funds, or trades on margin, in order to amplify his investment decisions. This means that the volatility of the hedge fund portfolio can be many times that of the underlying investments. The degree to which leverage may be employed in any given hedge fund portfolio will be limited by the mandate the client has with the manager. The limits laid down by the mandate should be carefully reviewed in making an investment decision.

Short-selling can lead to significant losses - Hedge fund managers may borrow securities in order to sell them short, in the hope that the price of the underlying instrument will fall. Where the price of the underlying instrument rises, the client can be exposed to significant losses, given that the manager is forced to buy securities (to deliver to the purchaser under the short sale) at high prices.

Unlisted instruments might be valued incorrectly - Hedge fund managers may invest in unlisted instruments where a market value is not determined by willing buyers and sellers. The hedge fund manager may have to estimate the value of such instruments, and these estimates may be inaccurate, leading to an incorrect

estimate the value of such instruments, and these estimates may be inaccurate, leading to an incorrect impression of the fund's value. Investors should ensure that objective valuations are performed for all instruments in a portfolio and that the manager utilises the services of a competent administrator.

Fixed income instruments may be low-grade - Hedge fund managers may invest in low-grade bonds and other fixed interest investments. These investments are more likely to suffer from defaults on interest or capital. They are also more likely to have volatile valuations when the market changes its view on credit risk. The mandate should also limit the extent (i.e. lowest acceptable rating and maximum percentage exposure) to which low-grade text on the capital of the products to a consideration of the province. debt can be acquired by the client. Investors should review the mandate to gain an appreciation of the maximum possible exposure applicable to the relevant mandate.

Exchange rates could turn against the fund - A hedge fund manager might invest in currencies other than the

base currency. For example, a South African hedge fund manager might invest in UK or US shares. The portfolio

base currency. For example, a South African neage fund manager might invest in UK or US shares. The portion is therefore exposed to the risk of the rand strengthening or the foreign currency weakening.

Other complex investments might be misunderstood - In addition to the above, hedge fund managers might invest in complex instruments such as, but not limited to, futures, forwards, swaps, options and contracts for difference. Many of these will be derivatives, which could increase volatility. Many will be "over-the-counter", which could increase counterparty risk. Many exotic instruments may also be challenging for the manager to administer and account for properly. Investors should inquire into how these instruments are objectively and independently valued.

The client may be caught in a liquidity squeeze - Given their often short-term nature, hedge fund m need to be able to disinvest from or close certain positions quickly and efficiently. But market liquidity is not always stable, and if liquidity were to decrease suddenly, the hedge fund manager might be unable to disinvest from or close such positions rapidly or at a good price, which may lead to losses. The prime broker or custodian may default - Hedge fund managers often have special relationships with

so-called "prime" brokers. These are stockbrokers that provide the required leveraging and shorting facilities. Prime brokers usually require collateral for these facilities, which collateral is typically provided using assets of the relevant client, and consequently such collateral might be at risk if the prime broker were to default in some way. A similar situation could occur with the custodian of the client's funds

Regulations could change - Legal, tax and regulatory changes could occur during the term of the investor's investment in a hedge fund portfolio that may adversely affect it. The effect of any future legal, tax and regulatory change or any future court decision on a hedge fund portfolio could be substantial and adverse. Past performance might be theoretical - Hedge fund portfolios are on occasion marketed using theoretical or paper track records. Past performance is seldom a reliable indicator of future performance. Theoretical past performance is

often an even less reliable indicator, and investors should place a lower significance on these.

The manager may be conflicted - The hedge fund manager might be managing other hedge fund portfolios or other traditional investment funds. The investor should ensure that sufficient controls are in place to manage any conflicts of interest between the different funds.

Hedge fund structures are often complex - As mentioned above, hedge fund structures are not fully regulated and they are often housed in legal structures not originally meant for pooled hedge funds, for example partnerships and companies. Given the many risks listed above, investors need to ensure that any structure is robust enough to contain any unlimited losses

Manager accountability may be vague - Hedge fund portfolios are often managed by specific individuals and investors should ensure that sufficient controls are in place for the times when the manager is being covered for by colleagues. In addition, a hedge fund structure (for example, a fund of funds) and its managers or advisors may rely on the trading and/or investing expertise and experience of third-party manager advisors, the identity of which may not be disclosed to investors. This constitutes an additional risk for investors, which they must take

Fees might be high - Hedge fund structures' fees may be significantly higher than the fees charged on traditional investment hedge funds. Investments should be made only where the potential returns justify the higher fees.

Fees might be performance-based - Hedge fund manager's fees are usually performance-based. This means that the managers typically get a higher fee when their portfolios outperform specified performance targets, which might lead to riskier positions being taken. Investors need to ensure that performance fees allow

for a fair sharing of both the good and the bad.

Transaction costs might be high - Given the often short-term nature of investment positions, hedge fund portfolios are often traded more aggressively. This implies more stockbroking commission and charges being paid from the portfolio, which is ultimately for the client's account. Again, investments should be made only where the

potential returns make up for the costs.

Transparency might be low - A hedge fund manager's performance is often the result of unique proprietary strategies or contrarian investment positions. For obvious reasons, managers will want to keep these confidential. Managers are therefore less likely to disclose trades to their investors, and holdings might be disclosed only in part or with a significant delay.

Dealing and reporting might be infrequent - A hedge fund manager's performance can often be disturbed Dealing and reporting might be intrequent. A neede fund manager is periormance can often be disturbed by irregular cash flows into or out of the hedge fund structure. For this reason, hedge fund managers often limit the frequency of investments and withdrawals. Similarly, the manager may choose to report infrequently on performance and other statistics. Investors should ascertain, prior to investing, the nature and frequency of reporting. Withdrawals might not be easy - As mentioned above, the frequency of withdrawals might be limited to monthly or quarterly dates. In addition, the manager may impose notice periods or lock-ins in order to ensure that they have the necessary time for their investment positions to deliver their desired returns.